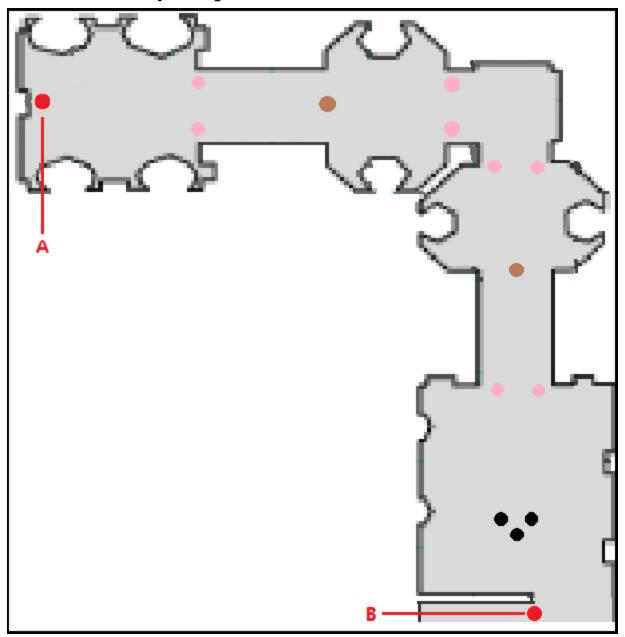
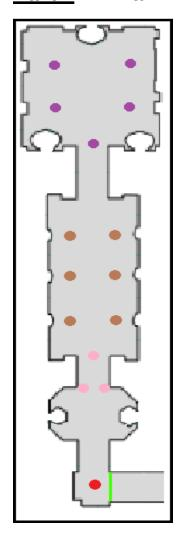
# Lightning Spirit

Created by: AsanoYuki

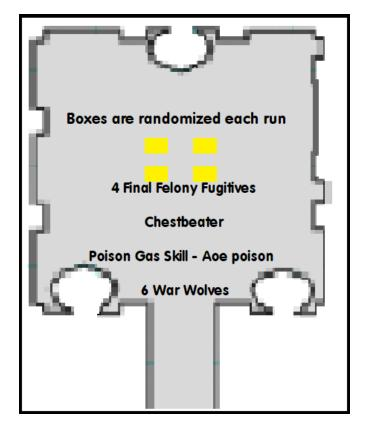
**Floor 1:** This one is very simple. Kill all monsters!



Floor 2:
Part 1- Kill all monsters.



After killing all of these monsters, four chests will spawn as shown below.

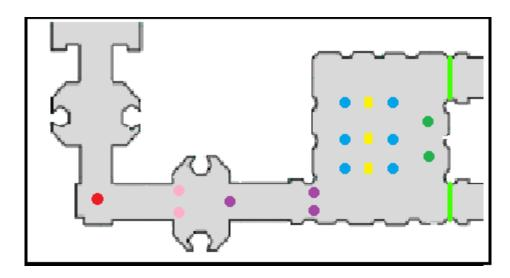


Each box contains 1 of 4 content. The location of each will be randomized each run.

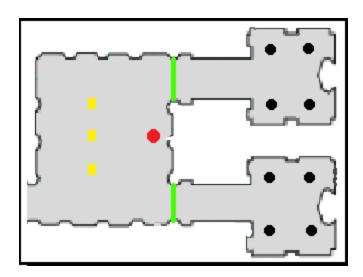
Opening all four chests will deactivate the wall of fire near the crystal allowing you to access part 2 of the floor.

**Note**: These monsters do **NOT** need to be killed. You can simply open the chests and skip the monsters.

Part 2- Kill the second wave of monsters.

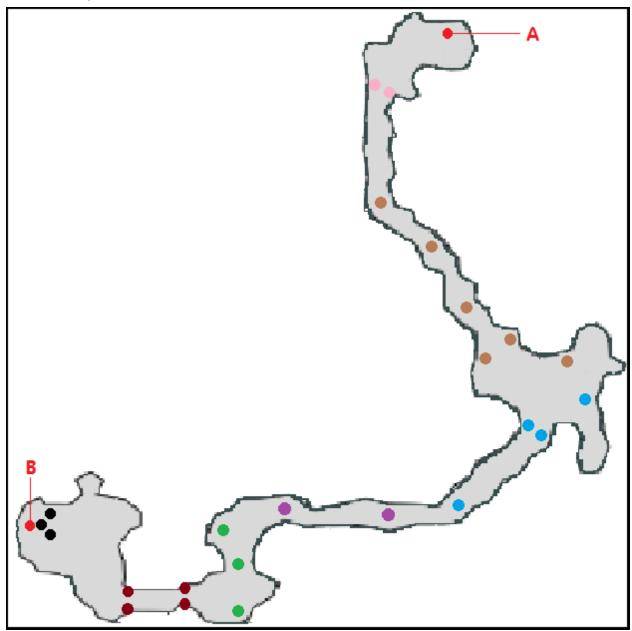


After monsters have been killed, open the chests to unlock the next path. Each chest opens a random pathway.



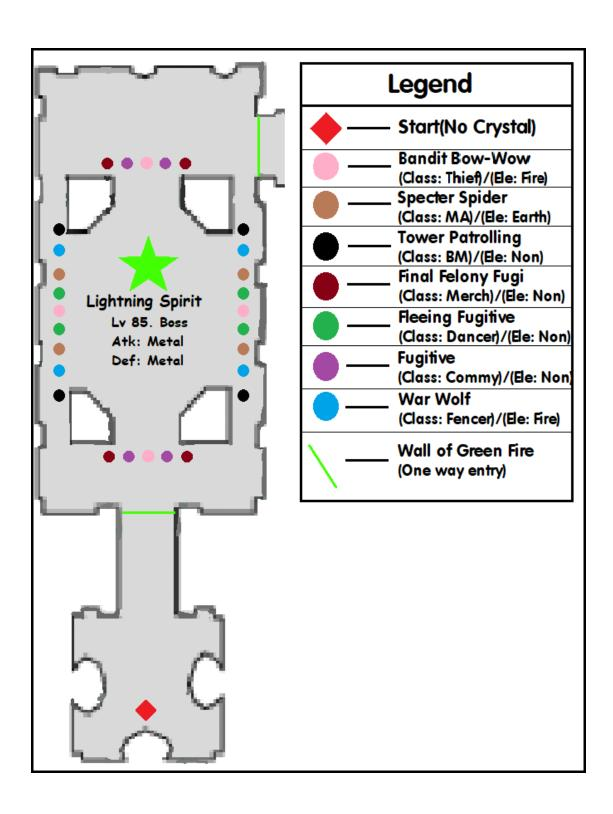
Note - Opening a chest causes a skill to be used. They are random between, poison gas AoE, HUGE AoE nuke(50% hp), and small AoE nuke(negligible damage). Two players talking to a chest at the same time will cause two instances of the random skill. You can potentially kill everyone around you this way, so be careful.

**Floor 3:** Simple as Floor 1! Kill all monsters except with harder difficulty monsters!



#### Floor 4(Boss):

Here comes the horrifying part! Upon entering the floor, there are 2 rows and 2 columns of eggs. These eggs spawn monsters when killed. If you decide to ignore killing the eggs, Lightning Bird will take it upon himself to do it **FOR** you.



All monsters spawned from eggs will <u>immediately</u> aggro onto whoever has Lightning Spirit's aggro. If Lightning Spirit loses aggro for more than a few seconds, eggs and monsters will reset, and you will be forced to start over. It is very **HIGHLY** recommended to have a minimum of 80 fire defense.

### **Lightning Spirit-**

- -Gives an AoE debuff that increases your magical damage taken(stacks up to 5 times).
- -AoE skill that does medium damage(4-6k hp)
- -AoE skill that does massive damage(80% hp)
- -When LS hits 10% hp, he uses an upgraded AoE (90% hp) and applies the positive/negative charge just like Western Tiger

**NOTE**: Debuffs do not work on him.

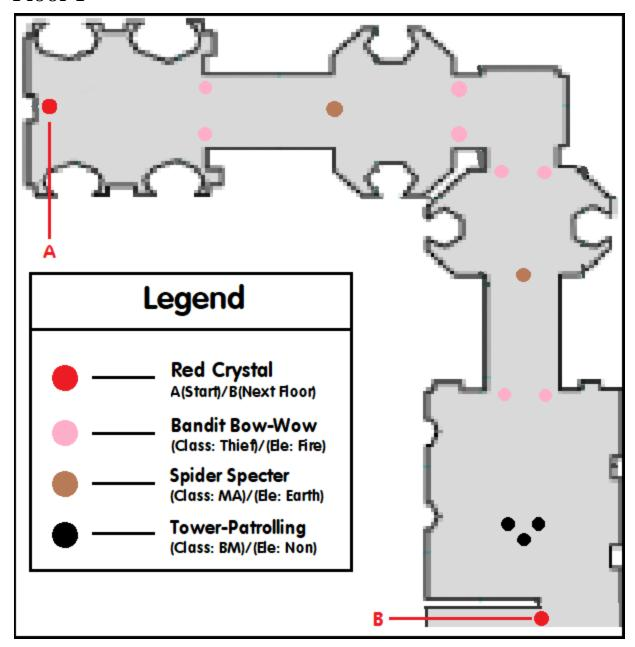
#### **Strategies:**

- 1. Have someone tank the boss while the rest of the team breaks each egg and kills the monster. After all of the eggs are cleared, focus on the boss.
- 2. Have someone tanky enough to tank **ALL** the monsters after breaking the eggs (Good luck finding someone that tanky) then proceed to nuke down the boss.

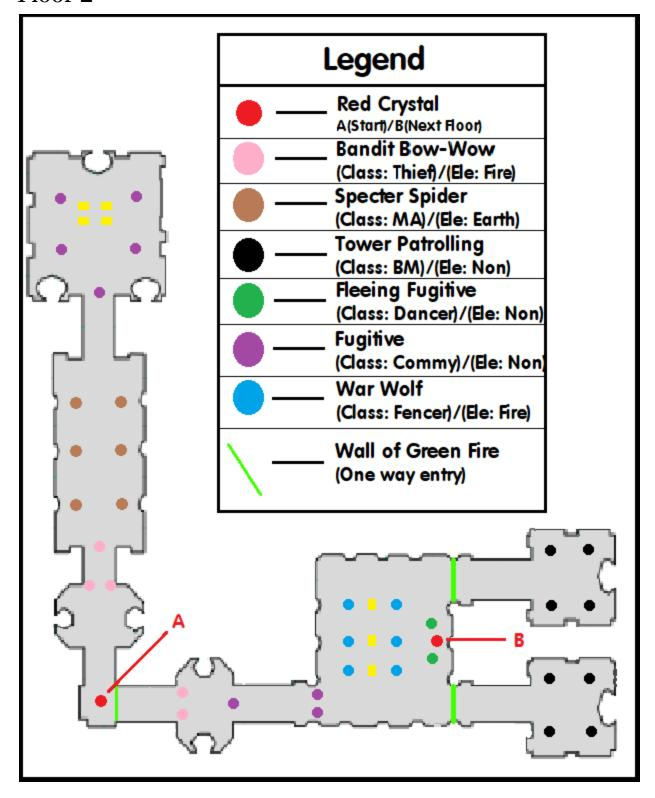
Congratulations! You have now beaten the Lightning Spirit raid.

## **Master Maps:**

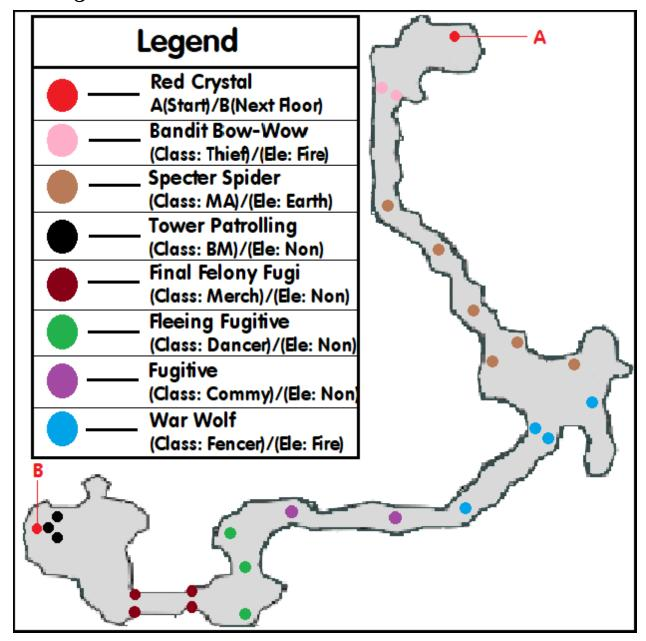
Floor 1-



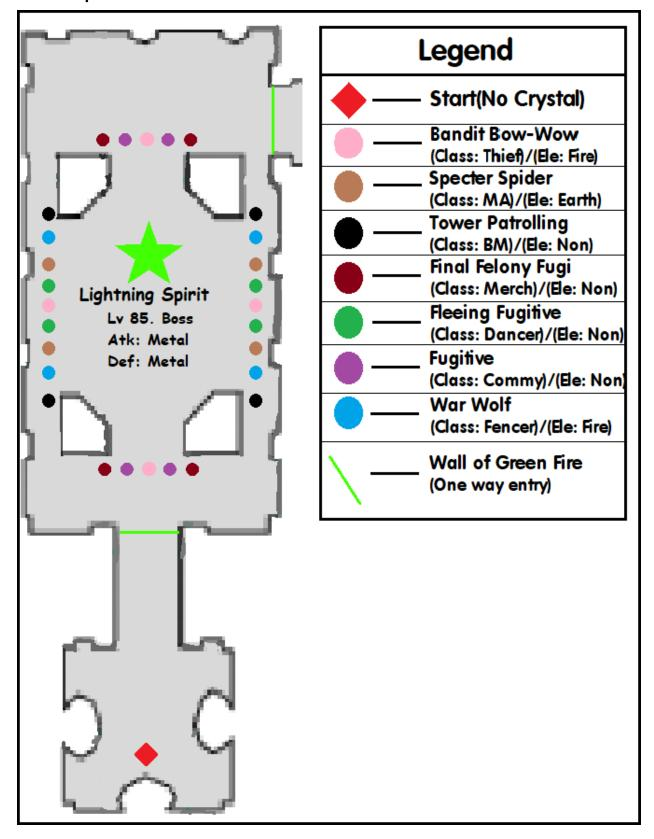
Floor 2-



Floor 3-



Floor 4-



## **Credits**

Special thanks to those that helped me gather information for these maps:

Severaa

Angitia

Xanthe

Rozart

Raye

Niiro

Map base was used from-

https://domo.fandom.com/wiki/Pandor
a's Grotto

Maps were edited by me!